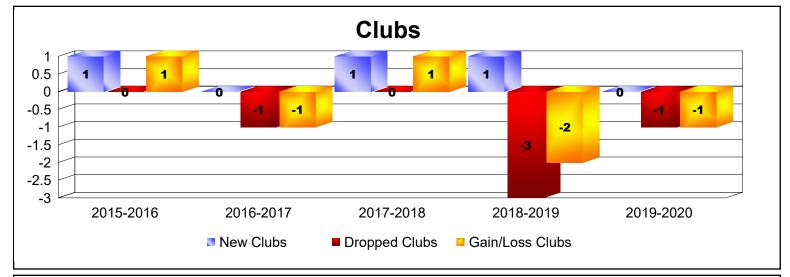
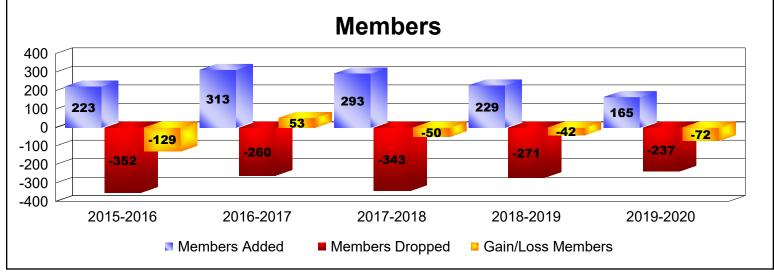
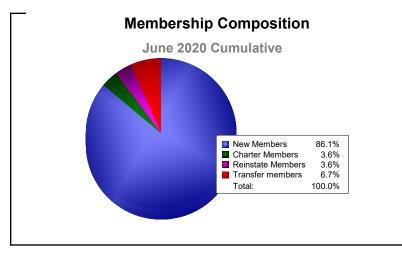
District 2 A2

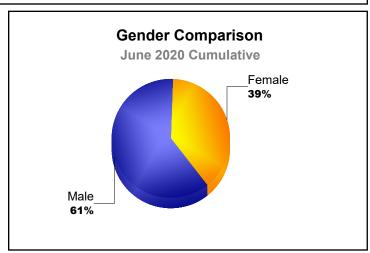
As of June 2020 Cumulative

Year	New Clubs	Dropped Clubs	Gain/ Loss Clubs	New Members	Charter Members	Reinstate Members	Transfer Members	Total Member Added	Total Members Dropped	Gain/ Loss Members
2015-2016	1	0	1	181	28	6	8	223	-352	-129
2016-2017	0	-1	-1	300	2	5	6	313	-260	53
2017-2018	1	0	1	238	35	2	18	293	-343	-50
2018-2019	1	-3	-2	200	21	3	5	229	-271	-42
2019-2020	0	-1	-1	142	6	6	11	165	-237	-72
Average	1	-1	0	212	18	4	10	245	-293	-48









MBR0065 Page 1 of 1 7/7/2020 3:39:11AM